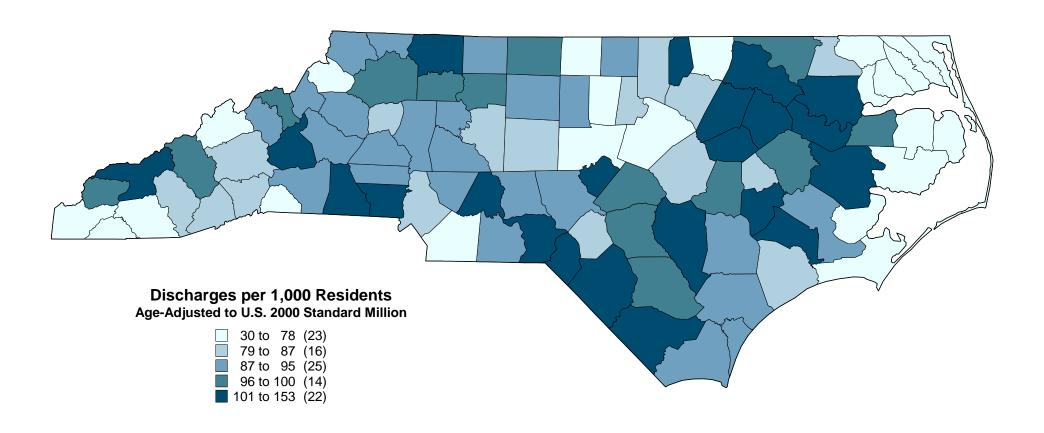
Hospital Discharge Rates per 1,000 Residents

Residents Discharged from North Carolina Hospitals: October 1, 2013 to September 30, 2014

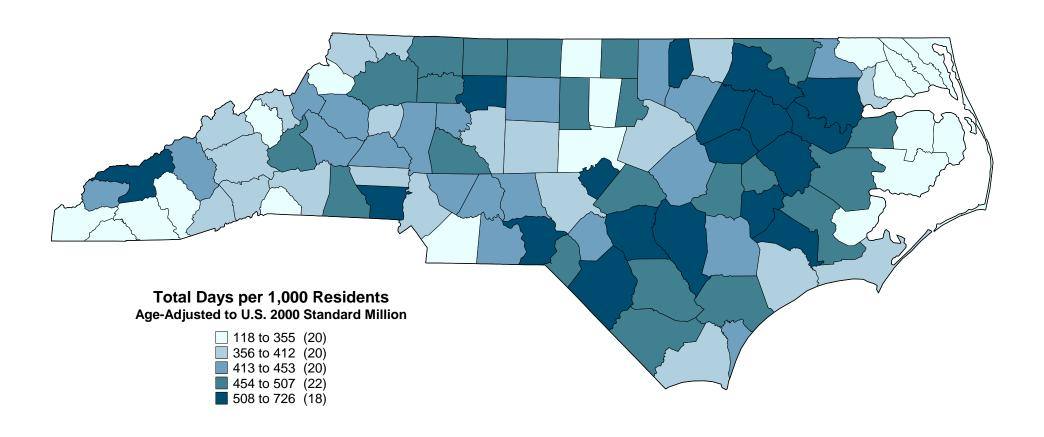


Note: Discharges from Psychiatric, Rehabilitation, Long Term Care, and Substance Abuse Treatment Facilities are not included. Normal newborn discharges (DRG 795) excluded.

Source: Truven Health Analytics (formerly Thomson Healthcare), Fiscal Year 2014.

Total Hospital Days per 1,000 Residents

Residents Discharged from North Carolina Hospitals: October 1, 2013 to September 30, 2014

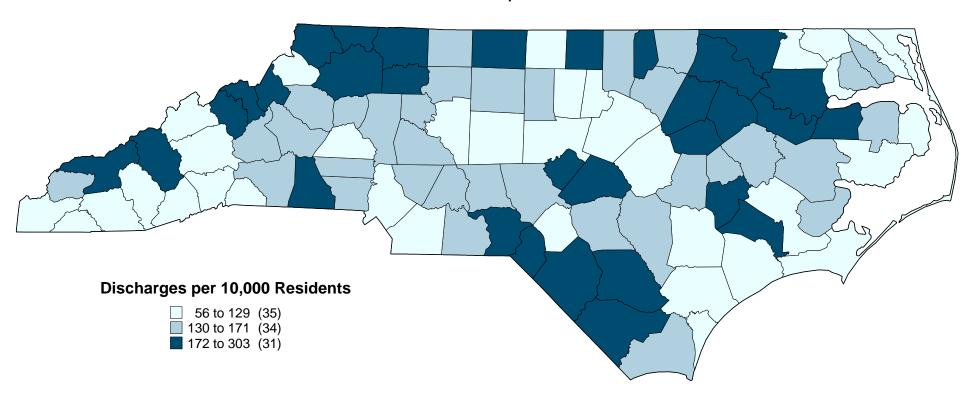


Note: Discharges from Psychiatric, Rehabilitation, Long Term Care, and Substance Abuse Treatment Facilities are not included. Normal newborn discharges (DRG 795) excluded.

Source: Truven Health Analytics (formerly Thomson Healthcare), Fiscal Year 2014.

Hospital Discharges for Ambulatory Care Sensitive Conditions per 10,000 Residents

Residents 18 Years and Older Discharged from North Carolina Hospitals October 1, 2013 to September 30, 2014

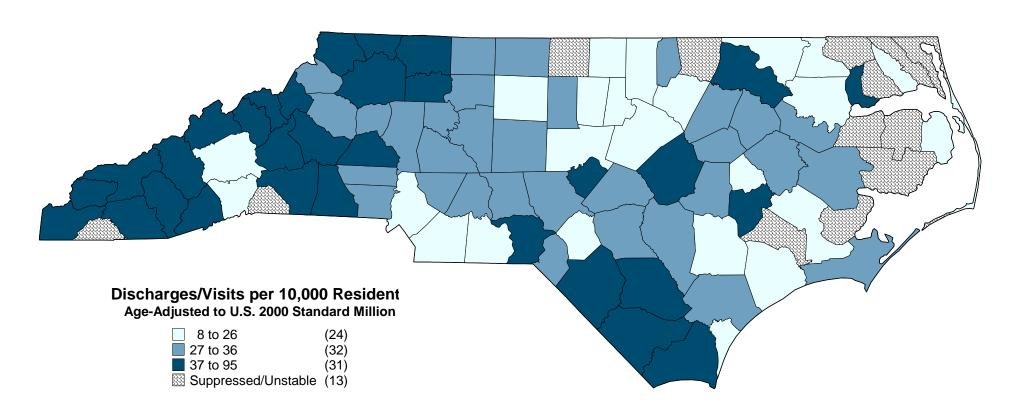


Note: Ambulatory Sensitive Conditions are defined as the Prevention Quality Indicators for those 18 years and older, see http://www.qualityindicators.ahrq.gov.

Source: Truven Health Analytics (formerly Thomson Healthcare), Fiscal Year 2014.

Cholecystectomies per 10,000 Residents

Inpatient Discharges and Ambulatory Surgery Visits for North Carolina Residents
October 1, 2013 to September 30, 2014



Note: Cholecystectomy discharges include DRGS 411-419 (inpatient)

or ICD-9 codes 51.21 - 51.24 (ambulatory)

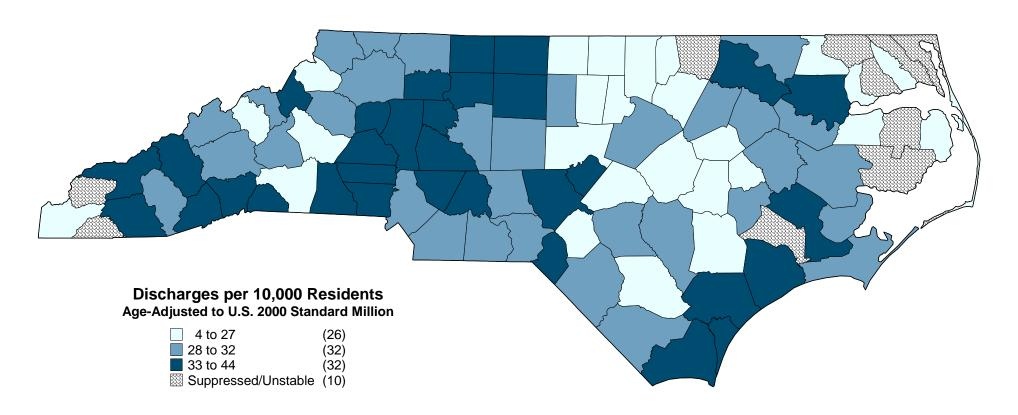
or CPT codes 47562-47564, 47600, 47605, 47610, 47612, 47620 (ambulatory)

Information for counties with fewer than 50 discharges suppressed.

Source: Truven Health Analytics (formerly Thomson Healthcare), Fiscal Year 2014.

Hospital Discharges for Major Joint Replacement of Lower Extremity per 10,000 Residents

Residents Discharged from North Carolina Hospitals: October 1, 2013 to September 30, 2014

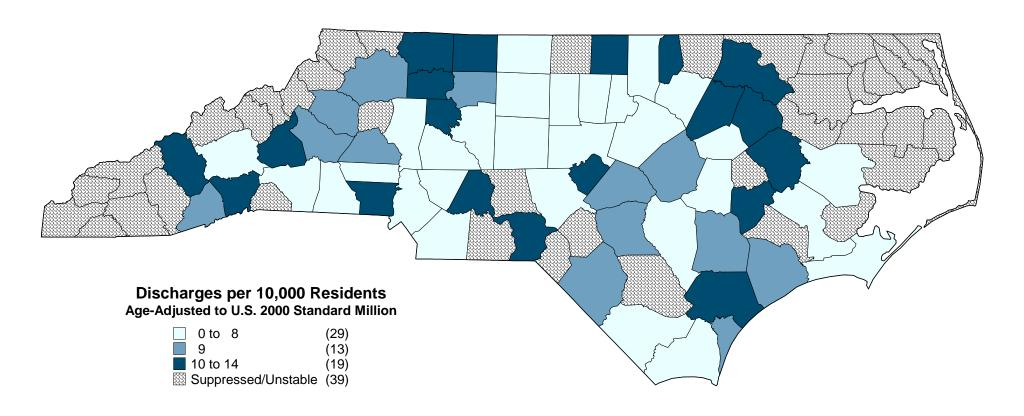


Note: Knee or Hip Replacement discharges include DRGs 466-470. Information for counties with fewer than 50 discharges suppressed.

Source: Truven Health Analytics (formerly Thomson Healthcare), Fiscal Year 2014.

Hospital Discharges for Open Heart Surgery per 10,000 Residents

Residents Discharged from North Carolina Hospitals: October 1, 2013 to September 30, 2014



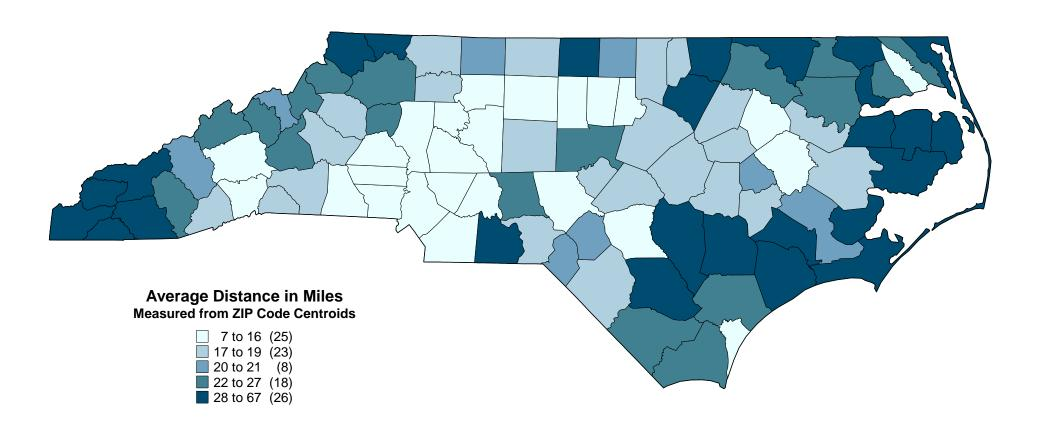
Note: Open Heart Surgery discharges include a Procedure code of 39.61 or DRGs 216-221, 228-236.

Information for counties with fewer than 50 discharges suppressed.

Source: Truven Health Analytics (formerly Thomson Healthcare), Fiscal Year 2014.

Average Distance to Care: Miles from Residence to Hospital

Residents Discharged from North Carolina Hospitals: October 1, 2013 to September 30, 2014

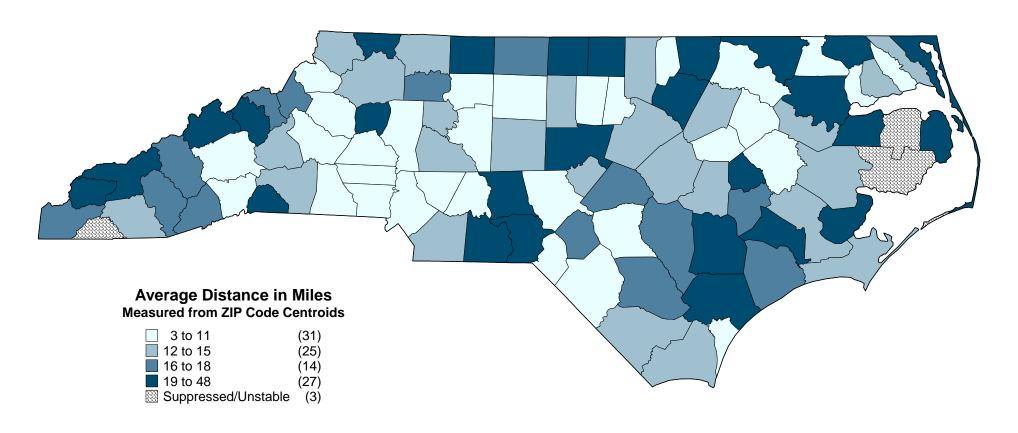


Note: Discharges from Psychiatric, Rehabilitation, Long Term Care, and Substance Abuse Treatment Facilities are not included. Normal newborn discharges (DRG 795) excluded.

Source: Truven Health Analytics (formerly Thomson Healthcare), Fiscal Year 2014.

Average Distance to Care for Discharges for Childbirth Miles from Residence to Hospital

Residents Discharged from North Carolina Hospitals: October 1, 2013 to September 30, 2014



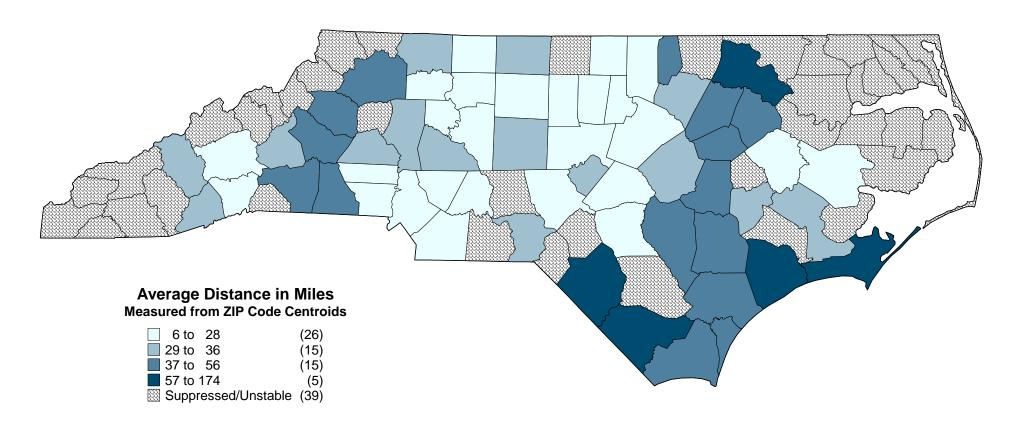
Note: Childbirth discharges include DRGs 765-768, 774, 775.

Information for counties with fewer than 50 discharges suppressed.

Source: Truven Health Analytics (formerly Thomson Healthcare), Fiscal Year 2014.

Average Distance to Care for Open Heart Surgery Miles from Residence to Hospital

Residents Discharged from North Carolina Hospitals: October 1, 2013 to September 30, 2014



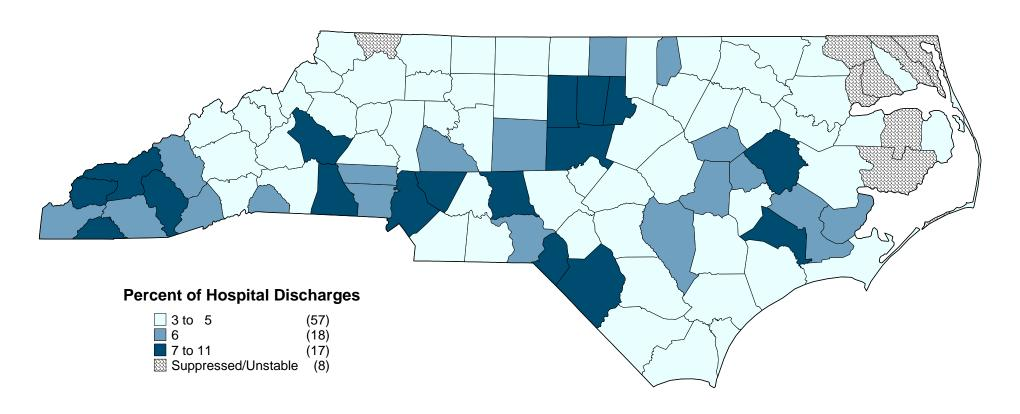
Note: Open Heart Surgery discharges include a Procedure code of 39.61 or DRGs 216-221, 228-236.

Information for counties with fewer than 50 discharges suppressed.

Source: Truven Health Analytics (formerly Thomson Healthcare), Fiscal Year 2014.

Percent of Discharged Hospital Patients without Health Insurance

Residents Discharged from North Carolina Hospitals: October 1, 2013 to September 30, 2014

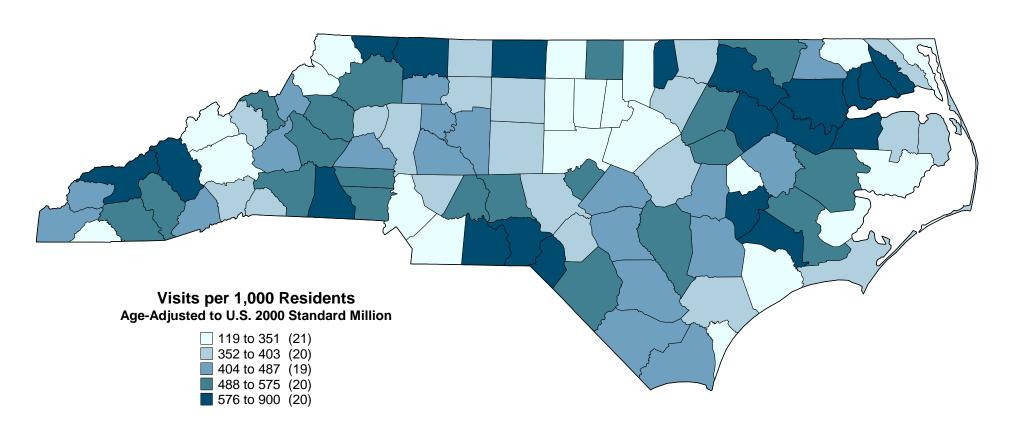


Note: Information for counties with fewer than 50 discharges suppressed.

Source: Truven Health Analytics (formerly Thomson Healthcare), Fiscal Year 2014.

Emergency Department Visit Rates per 1,000 Residents

Resident Visits to North Carolina Emergency Departments October 1, 2013 to September 30, 2014

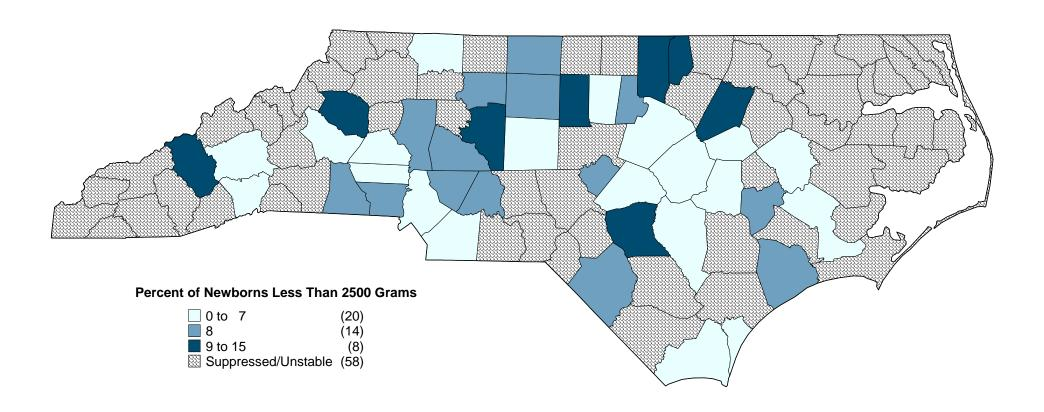


Note: Includes patients admitted to hospital.

Source: Truven Health Analytics (formerly Thomson Healthcare), Fiscal Year 2014.

Low Birthweight Rate: Percent of Newborns Less Than 2500 Grams

Newborns Delivered in North Carolina Hospitals: October 1, 2013 to September 30, 2014

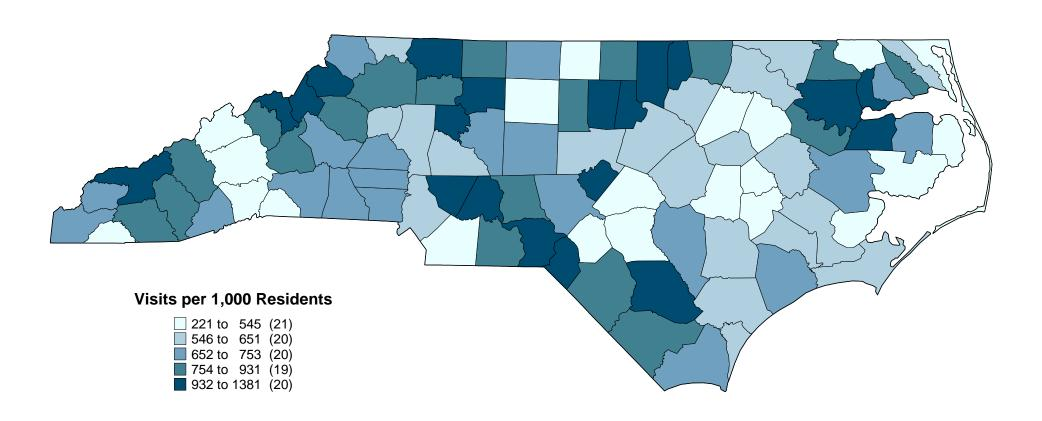


Note: Information for counties with fewer than 50 discharges suppressed.

Source: Truven Health Analytics (formerly Thomson Healthcare), Fiscal Year 2014.

Hospital Outpatient & Ambulatory Surgery Visits per 1,000 Residents Procedures Performed at Endoscopy Centers Included

October 1, 2013 to September 30, 2014

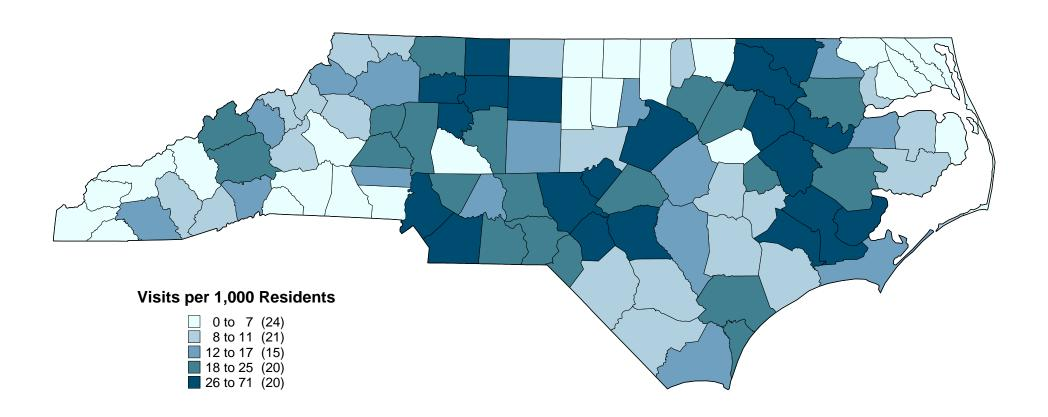


Note: 2012 Data collection was expanded to include all Outpatient CPT-4 codes.

Source: Truven Health Analytics (formerly Thomson Healthcare), Fiscal Year 2014.

Hospital Outpatient & Ambulatory Surgery Visits per 1,000 Residents Procedures Performed at Endoscopy Centers Only

October 1, 2013 to September 30, 2014



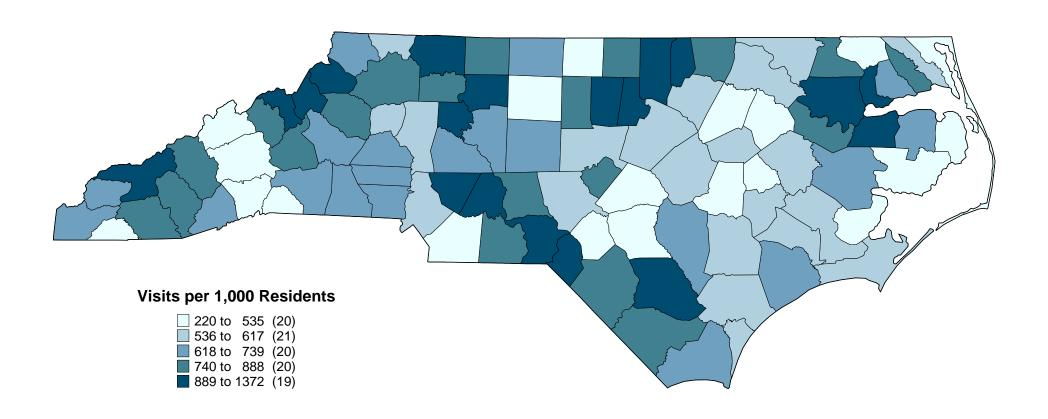
Note: 2012 Data collection was expanded to include all Outpatient CPT-4 codes.

Information for counties with fewer than 50 discharges suppressed.

Source: Truven Health Analytics (formerly Thomson Healthcare), Fiscal Year 2014.

Hospital Outpatient & Ambulatory Surgery Visits per 1,000 Residents Procedures Performed at Endoscopy Centers Excluded

October 1, 2013 to September 30, 2014

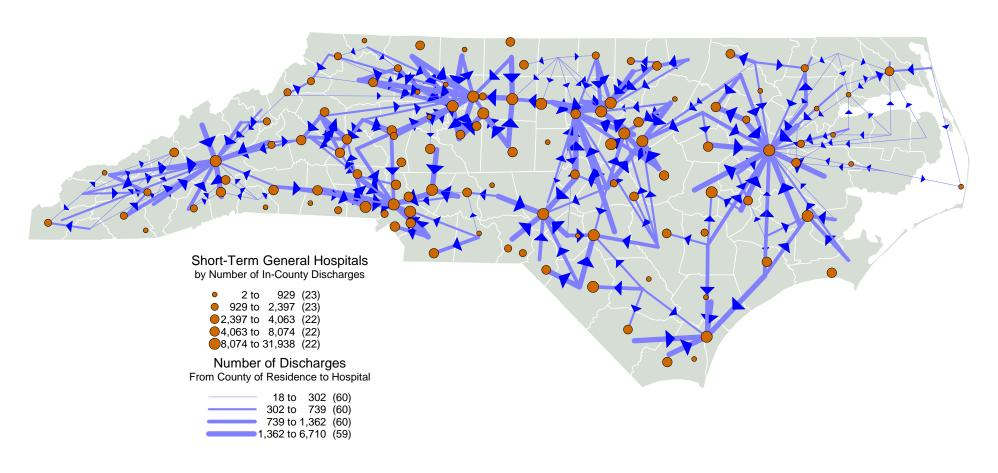


Note: 2012 Data collection was expanded to include all Outpatient CPT-4 codes.

Source: Truven Health Analytics (formerly Thomson Healthcare), Fiscal Year 2014.

Patient Origin for North Carolina Residents Inpatient Discharges by County of Residence and Hospital

Residents Discharged from North Carolina Hospitals: October 1, 2013 to September 30, 2014



Note: For any county vectors are only drawn for hospitals receiving at least five percent of the county's Discharges.

Discharges from Psychiatric, Rehabilitation, Long Term Care, and Substance Abuse Treatment Facilities are not included.

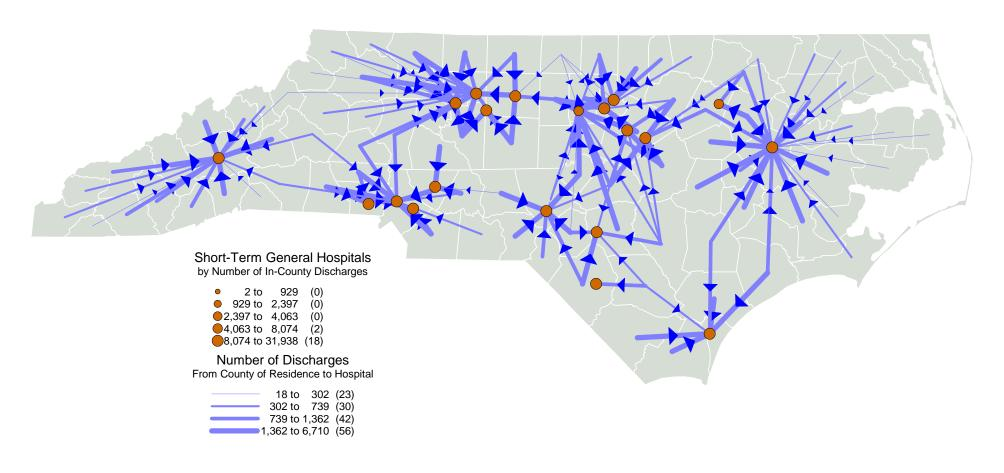
Normal newborn discharges (DRG 391) excluded.

Source: Truven Health Analytics (formerly Thomson Healthcare), North Carolina Hospital Discharge Data, Fiscal Year 2014.

Patient Origin for North Carolina Residents Twenty Hospitals with 14,000 or More Discharges

Inpatient Discharges by County of Residence and Hospital

Residents Discharged from North Carolina Hospitals: October 1, 2013 to September 30, 2014



Note: For any county vectors are only drawn for hospitals receiving at least five percent of the county's Discharges.

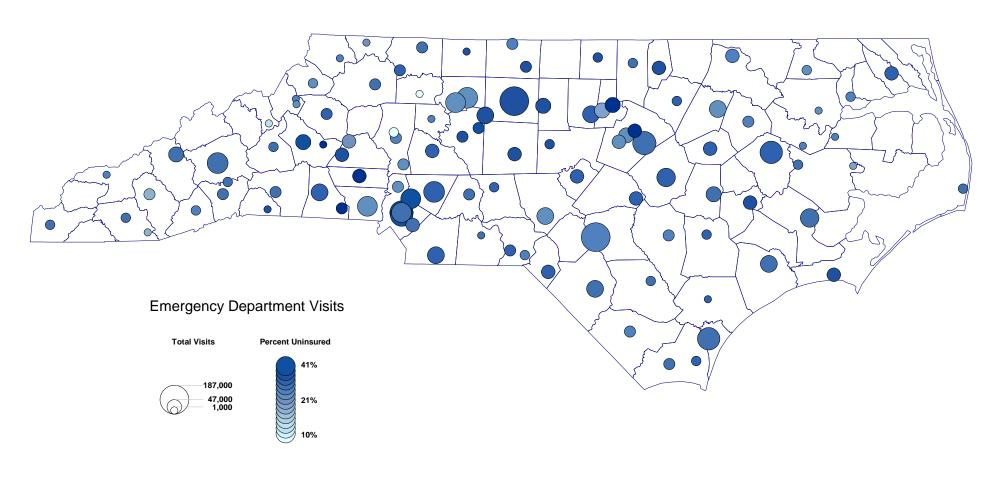
Discharges from Psychiatric, Rehabilitation, Long Term Care, and Substance Abuse Treatment Facilities are not included.

Normal newborn discharges (DRG 391) excluded.

Source: Truven Health Analytics (formerly Thomson Healthcare), North Carolina Hospital Discharge Data, Fiscal Year 2014.

Emergency Department Visits and Insurance Status Percent Uninsured Visits by Emergency Department

North Carolina Emergency Department Visits: October 1, 2013 to September 30, 2014

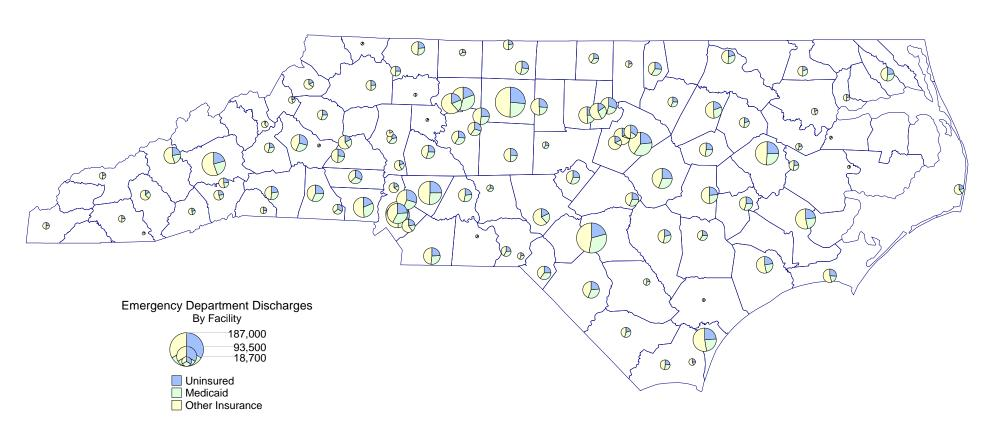


Note: Includes patients admitted to hospital.

Source: Truven Health Analytics (formerly Thomson Healthcare), Fiscal Year 2014.

Emergency Department Discharges and Insurance Status Uninsured, Medicaid, and Insured Discharges by Emergency Department

North Carolina Emergency Department Discharges: October 1, 2013 to September 30, 2014

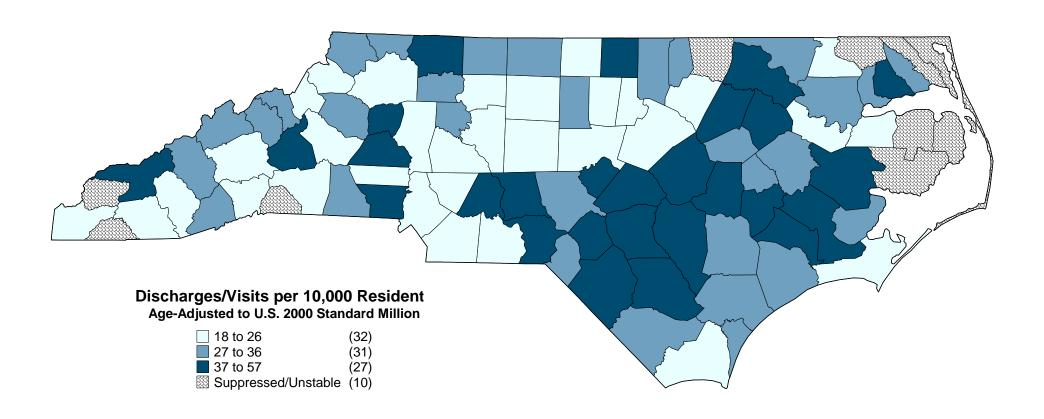


Note: Excludes patients admitted to hospital.

Source: Truven Health Analytics (formerly Thomson Healthcare), Fiscal Year 2014.

Diagnostic Cardiac Catheterizations per 10,000 Residents Hospital Inpatient, Outpatient and Ambulatory Surgery Centers

October 1, 2013 to September 30, 2014



Note: Inpatient ICD-9 procedure codes: 37.21, 37.22, 37.23, 88.52, 88.53, 88.54, 88.55, 88.56, and 88.57. Outpatient CPT codes: 75519, 75520, 75523, 75524, 75527, 75528, 93451, 93530, 93531, 93532, 93533, 93539, 93540, 93555, 93556, 93561, 93562, 93563, and 93568.

Source: Truven Health Analytics (formerly Thomson Healthcare), Fiscal Year 2014.