

Using a Latent Class Approach to Better Understand Social Work Roles in Integrated Health Settings



Brianna M. Lombardi, PhD, MSW; Erica L. Richman, PhD, MSW; Lisa de Saxe Zerden, PhD, MSW Cecil G. Sheps Center for Health Services Research & School of Social Work, University of North Carolina at Chapel Hill

Introduction and Study Aims

Background:

- The social work workforce is deployed in healthcare to address complex patient needs, behavioral health & SDOH
- BLS estimated 20% growth of social workers in healthcare by 2022¹
- HRSA Behavioral Health Workforce Education & Training Grant (BHWET, 2014/7) funded 75+ Schools of Social Work

<u>Initial Work and Pilot Study</u>:

- Systematic review of RCTs in primary care where social workers were part of integrated care teams²
- 21 MSW students & their 21 supervisors in the BHWET program were surveyed to identify most used tasks and functions in integrated settings.³

Aims:

- 1. Are there meaningful classes of social work roles in integrated healthcare settings?
- 2. What characterizes the classes of social work roles?

Behavioral Health Management Engagement

Methods, Analysis, and Basic Results

Survey:

- An electronic survey was developed, piloted, and administered to a convenience sample of MSW students and field instructors from 62 Schools of Social Work that received HRSA BHWET Grant
- Survey focused on how often respondents engaged in 24 tasks, functions, & interventions as well as info on patient populations, settings and elements of integration

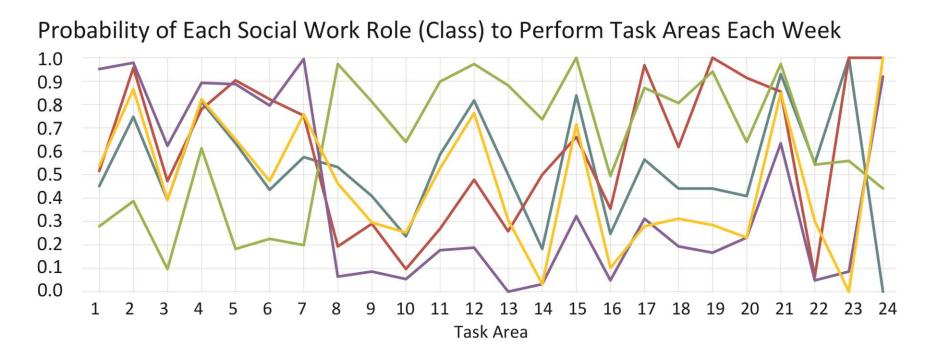
Analyses:

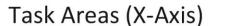
- Descriptive Statistics
- Evaluation of Task use/frequency
- Latent Class Analysis to distinguish meaningful classes of healthcare social workers

Social workers used 15 (SD=5.9) skills at least weekly			
Task	MSW Students	Field Instructors	All
	%	%	%
Team Based Care**	80%	91%	83%
Motivational Interviewing (MI)**	77%	91%	82%
Psychoeducation	82%	79%	81%
Address SDOH	81%	78%	80%
Adapt to Culture	77%	84%	80%
Facilitate Team Communication***	70%	91%	77%
Psychosocial Assessments**	73%	86%	77%

Results

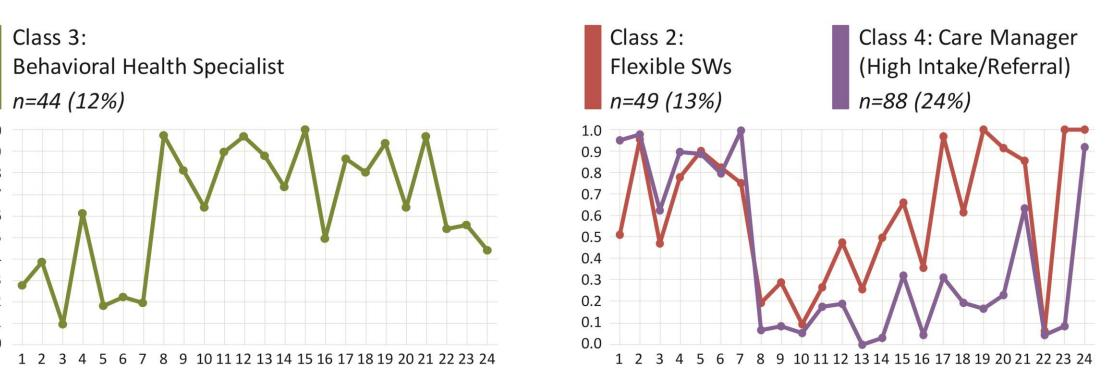
- Classes varied by: student/supervisor, setting, type of patients served
- 5 class solution had best model fit (AIC & BIC)
- Y-axis is probability that they use this skill at least weekly (0.8 = 80% probability this is used weekly or more)

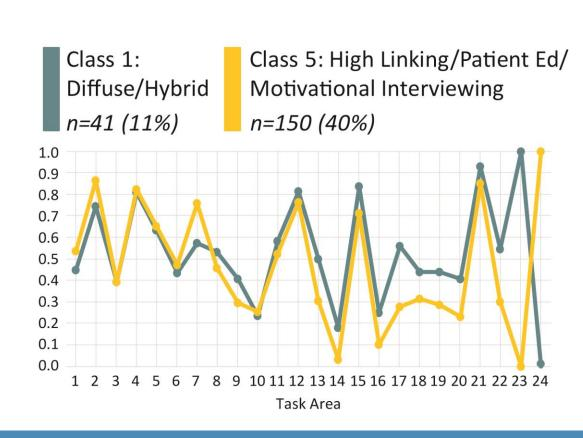




- Standardized Assessment
- Team Based Care
- Functional Assessment of Daily Living
- 4. Psycho-Social Assessments
- Care Management
- Patient Navigation
- Contribute to Patient Care Plan
- Treatment Team Meeting
- 9. Facilitate Communication Among Team
- 10. Huddle
- 11. Warm Handof
- 12. Patient Education

- 13. Psycho-Education
- 14. Medication Management
- 15. Motivational Interviewing
- 16. Behavioral Activation
- 17. Problem Solving Therapy
- Cognitive Behavioral Therapy
- 19. Relaxation Training
- 20. SBIRT
- 21. Electronic Health Record
- 22. Addressing Social Determinants of Health 23. Adapt Services to be Culturally Inclusive
- 24. Linking to Community Resources





Limitations, Conclusions, & Implications

Task Area

- Social work roles are heterogeneous and at times diffuse, but were more complex than expected
- Setting and patient needs characterize classes, but the direction of the relationship is unclear
- Study highlights the limitation of blanket approach to research, practice, and policy recommendations for ALL social workers
- Scope of social work double-edged: Highly flexible to meet the unique needs of patients and team but also high opportunity for role confusion
- Reimbursement, Licensure, and Education Considerations

Task Area

- 1. Bureau of Labor Statistics. U.S. Department of Labor. Occupational Outlook Handbook. 2015 Dec 17
- 2. Fraser, Lombardi, Wu, Zerden, Richman, Fraher. (2018) Integrated Primary Care and Social Work: A Systematic Review, JSSWR 2018 9:2, 175-215
- 3. Fraher, Richman, Zerden, Lombardi. (2018) Social Work Student and Practitioner Roles in Integrated Care Settings, AJPM, DOI: https://doi.org/10.1016/j.amepre.2018.01.046